KOBRACODE - Coded Non Contact Type: KPC

FEATURES:

Industry housing shape 52mm wide 98mm long 40mm fixing 2NC 1NO semi conductor outputs for connection to safety relay Visual LED indication of switch status

Fully encapsulated sealing and pre-wired 2m, 5m or 10m cable Wide 10mm sensing with high tolerance to misalignment M12 8 Way Quick Connect version available (flying lead 150mm)

APPLICATION:

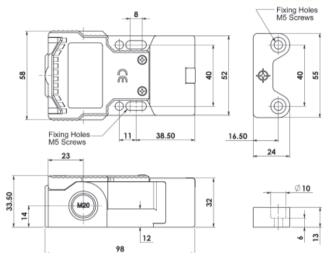
IDEM KPC Coded Non Contact switches have been designed to interlock hinged, sliding or removable guard doors.

They have an industry standard fixing and are specifically advantageous

- (a) severe guard alignment exists using traditional tongue type versions
- (b) long mechanical life is required (no moving or touching parts)

When used in combination with Dual Channel Safety Relays they can be used to provide up to PLe ISO13849-1 SIL3 EN62061 Cat4 EN954-1

DIMENSIONS:





Standards:

ISO14119 EN60947-5-1

Safety Classification and Reliability Data: EN62061

PFHd Proof Test Interval (Life) MTTFd Safety Channel 1 NC Safety Channel 2 NC Safety Channel 3 NO Minimum Switched Current Dielectric Withstand Insulation Resistance Recommended Setting Gap Switching Distance (Target to Target) Tolerance to Misalignment Switching Frequency

Approach Speed Body Material Operating Temperature Enclosure Protection Shock Resistance Vibration Resistance Cable Type Mounting Bolts Mounting Position Any

EN60204-1 ISO13849-1 EN62061 UL508 Up to PLe Category 4

Up to SIL3 8.71 x 10 20 years 866 years 24Vdc 0.2A Max. Rating 24Vdc 0.2A Max. Rating 24Vdc 0.2A Max Rating 10Vdc 1mA 100 Mohms 5mm 8mm Close Sao Sar 20mm Open 5mm in any direction from 5mm setting gap 1.0Hz maximum 200mm/min to 1000mm/sec UL approved polyester IP67 (NEMA 6) IEC68-2-27 11ms IEC68-2-6 10-55Hz 1mm PVC 8 core 6mm OD Conductors 0.25mm² 2xM5 Tightening torque 1.0Nm

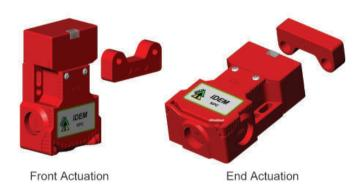
For all IDEM switches the normally closed (NC) circuits are closed when the guard is closed and the actuator is present.



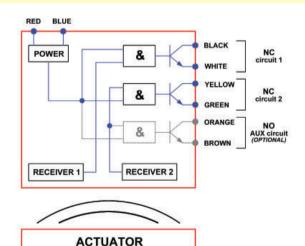


Coded Magnetic Actuation Switching Tolerance up to 10mm Will operate with most Safety Relays





SENSING PRINCIPLE:



SALES NUMBER	TYPE	CONDUIT OR C	CABLE EXIT	CIRCUITS
120001	Kobracode KPC	Pre-wired 2m	End	2NC 1NO
120002	Kobracode KPC	Pre-wired 5m	End	2NC 1NO
120003	Kobracode KPC	Pre-wired 10m	End	2NC 1NO
120004	Kobracode KPC	Pre-wired 2m	Left	2NC 1NO
120005	Kobracode KPC	Pre-wired 5m	Left	2NC 1NO
120006	Kobracode KPC	Pre-wired 10m	Left	2NC 1NO
120007	Kobracode KPC	Pre-wired 2m	Right	2NC 1NO
120008	Kobracode KPC	Pre-wired 5m	Right	2NC 1NO
120009	Kobracode KPC	Pre-wired 10m	Right	2NC 1NO
120012	Kobracode KPC	QC M12 8 Way	150mm End	2NC 1NO