STAINLESS STEEL 316

IP69K

# Guardian Line Mini Duty Type: GLM-SS

### **FEATURES:**

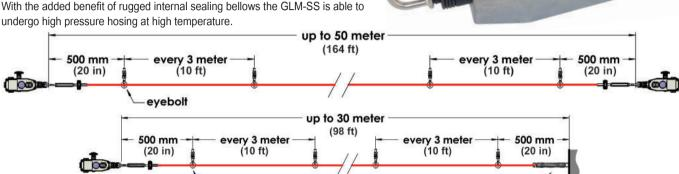
# **PROTECTION UP TO 50 METRES (164 FEET)**

The GLM-SS is a Stainless Steel compact but extremely robust Mini Duty Safety Rope Pull Switch designed to protect short conveyor lengths where protection is required up to 50m using two switches or up to 30m using just a single switch.

The GLM-SS provides a reliable, cost-effective safety solution for conveyor systems and can be enhanced by adding an external mushroom type emergency stop at the switch or a bi-colour LED to show switch status from a distance.

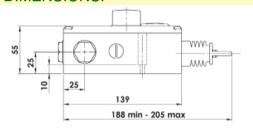
The GLM-SS comes with a choice of 3 or 4 pole contacts to ensure flexibility with all modern control applications.

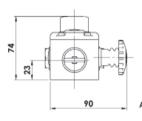
With the added benefit of rugged internal sealing bellows the GLM-SS is able to

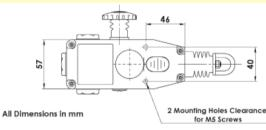


It is important that the first 500mm is not used as part of the active protection coverage. If protection is required in this first 500mm then it is recommended to use switches fitted with a mushroom type E-Stop button. IDEM also recommend when using a Safety Spring that a maximum of one corner pulley is used.

## **DIMENSIONS:**







Safety Spring

Standards: EN60947-5-1 EN60947-5-5 EN62061 UL508 ISO13850 ISO13849-1

eyebolt

#### Safety Classification and Reliability Data:

Mechanical Reliability B10d ISO13849-1 EN62061

Safety Data – Annual Usage

**Enclosure Material** IP Rating

Rope Span Rope Tension Device Rope Type Mounting

Mounting Position Conduit Entries Tongue Settings

Ambient Temperature Vibration Resistance Shock Resistance Tension Force (typical mid setting)

Typical Operating Force (Rope pulled) Weight Contact Type

> Termination Rating Operational Rating Thermal Current (Ith) Rated Insulation Voltage (U) Withstand Voltage (Uimp)

Short Circuit Overload Protection

1.5 x 106 operations at 100mA load

Up to PLe depending upon system architecture Up to SIL3 depending upon system architecture 8 cycles per hour/24 hours per day/365 days MTTFd 214 years

Stainless Steel 316 IP69K

Up to 50m (2 switches) 30m (1 switch) IDEM Tensioner/Gripper (quick fixing) 4.00mm outside dia. Steel inner - PVC sheath 4 x M5

Any 3 x M20 or 3 x 1/2" NPT (by Sales Number) Mounting M5 4.0Nm

Lid T20 Torx M4 1.5Nm Terminals 1.0Nm -25C +80C 10-500Hz 0.35mm 11ms 15q

130N <125N <300mm deflection 640g approx. EN60947-5-1 double break type Zb

Snap Action up to 4NC (positive break) 2NO (Auxiliary)

Clamp up to 2.5mm2 conductors Utilisation category AC15 A300 240V 3A 10A 500V 2500V

Fuse externally 10A(FF)

For all IDEM switches the normally closed (NC) circuits are closed when the system is tensioned correctly and the switch has been reset.

SALES NUMBER	CONDUIT	CONTACTS	FITTINGS
148001	M20	2NC 1NO	
148002	1/2" NPT	2NC 1NO	
148003	M20	3NC	
148004	1/2" NPT	3NC	
148005	M20	2NC 1NO	E- Stop
148006	1/2" NPT	2NC 1NO	E- Stop
148007	M20	3NC	E- Stop
148009	1/2" NPT	3NC	E- Stop
148050	M20	3NC 1NO	
148051	1/2" NPT	3NC 1NO	
148052	M20	2NC 2NO	
148053	1/2" NPT	2NC 2NO	
148054	M20	4NC	
148055	1/2" NPT	4NC	
148056	M20	3NC 1NO	E- Stop
148057	1/2" NPT	3NC 1NO	E- Stop
148058	M20	2NC 2NO	E- Stop
148059	1/2" NPT	2NC 2NO	E- Stop
148060	M20	4NC	E- Stop
148061	1/2" NPT	4NC	E- Stop
148062	M20	3NC 1NO	LED
148063	1/2" NPT	3NC 1NO	LED
148064	M20	2NC 2NO	LED
148065	1/2" NPT	2NC 2NO	LED
148066	M20	3NC 1NO	E-Stop & LED
148067	1/2" NPT	3NC 1NO	E-Stop & LED
148068	M20	2NC 2NO	E-Stop & LED
148069	1/2" NPT	2NC 2NO	E-Stop & LED
148009	Replacement Lid		
148010	Replacement Lid/LED		LED
For LED Models add voltage code to Sales Number see below			
Steady Green/Flashing Red A - 24Vdc B - 110Vac C - 230Vac			
Steady Green/Steady Red			

AS - 24Vdc BS - 110Vac CS - 230Vac

Gold Plated Contacts available for low power circuits (5V 5mA). Add GC to Sales Number e.g. 143001-GC